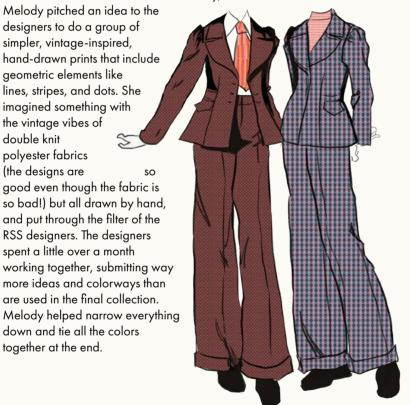


When it's time to create a collaborative collection, we use a process we jokingly call "Shark Tank". We each put together a mood board for a group collection, and then we pitch our ideas to each other in a group meeting. After discussing all the options and deciding together which collection we're most excited about, we go straight to work on making art. The designer who pitched the winning idea will art direct the collection, and help to pull it all together.

For our collaborative collection Geometry, Melody pitched an idea to the designers to do a group of simpler, vintage-inspired, hand-drawn prints that include geometric elements like lines, stripes, and dots. She imagined something with the vintage vibes of double knit polyester fabrics (the designs are good even though the fabric is so bad!) but all drawn by hand, and put through the filter of the RSS designers. The designers spent a little over a month working together, submitting way more ideas and colorways than

down and tie all the colors together at the end.



THE HARD WORK OF NARROWING DOWN OUR COLLECTIONS!

As a group, we create so many designs for a collaborative collection that we don't end up using, even if we love them! Below, designs by Melody and Alexia that the group choose what to let go of and what to keep! If we're lucky,




In her original mood board, Melody put together this cluster the color for the collection. The color evolved over time into the collection as we see it now, and the top three colorways were used in the final group!




THE FINAL CUT! WE LOVE IT!














RS5170 KIT Ruby Star Society | Geometry Quilt Kit

We are so excited to announce our newest kit, the Geometry Quilt, that is also a new free pattern! The free pattern includes printed templates to make each block, and our kit includes our first ever Ruby Star Society acrylic templates! With the release of the Geometry collection, we thought there was no better time to use...geometry, to create a quilt using all triangles that is full of mid-century modern vibes! Follow our layout for a simple yet stunning design. Hold on to our acrylic rulers to make more Geometry quilts in the future!

65" x 731/2"



ES 551RPL Everyday Stitches | Ripple Effect

57" x 71"




HCD 005 Holly Clarke | Vintage Bling

72" x 72"







PPP 44 Pen + Paper Patterns | Night Owl 51½" x 62½" KTQ 186 Kitchen Table Quilting | Mini Plaid-ish Quilt 64" x 78"





Copper Kettle Quilt Co Skybound




MMD 1103 56" x 64"





Meadow Mist Designs Board and Batten



SEW 002 90" x 90"

Sewtopia Picnic Tile